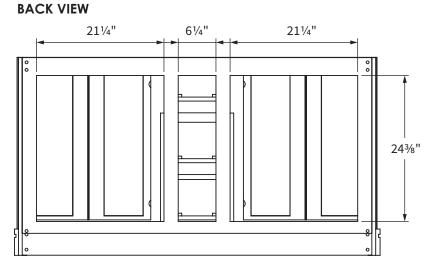
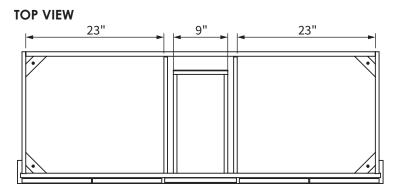
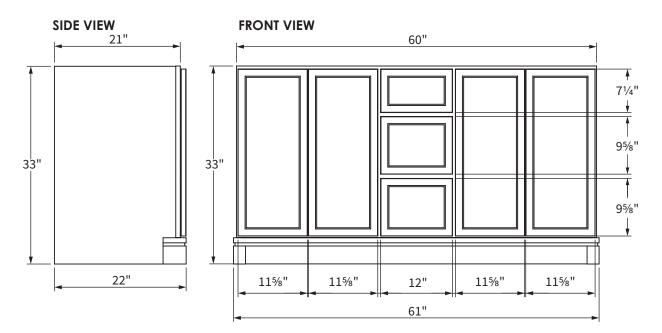
# TENOR 60" Double Sink Vanity Specifications







NOTE: Measurements are approximate and are provided for informational purposes only.

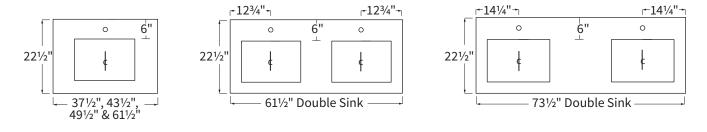
#### **TENORBATH.COM**

# **Stone Tops**

#### **FEATURES:**

- Vanity top comes with one backsplash and sink(s)
- Side splashes are included based on layout option chosen on order form ٠
- Backsplash and side splash are 4" high .
- . Stone opening for Rectangular Sinks: 17" x 115%"

### SINK POSITIONING



## Sinks

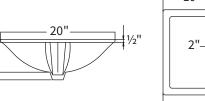
## **Classic Sinks**

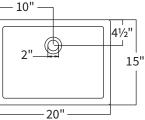
Distinguished by a deep elongated basin, the Classic sink is a traditional style. The wide-shaped, sweeping sides rest under the counter. Available in White.

#### PROFILE

534

17" x 115⁄8" Stone Top Opening





**NOTE:** Measurements are approximate and are provided for informational purposes only.

#### **TENORBATH.COM**