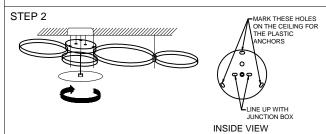
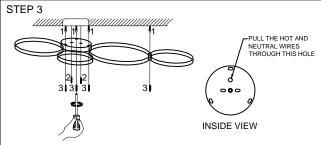


### STFP 1

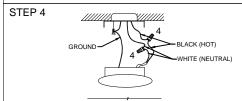
Turn off the power at the breaker box. Test that the power is off at the ceiling junction box with a circuit tester.



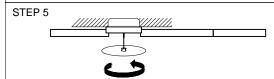
Remove the ceiling canopy cover from the hanger by unthreading it counterclockwise. Line up the two center oblong holes with the holes in the junction box. Mark the ceiling for the 4 plastic anchors (1). Take the fixture



Drill the ceiling holes for the plastic anchors (1). Install the provided plastic anchors into the holes you've just drilled. Put the fixture back up and pull the black(hot) and white(neutral) wires through the hole in the middle of the fixture. Mount the fixture with the 6 screws provided. The 3/4" screws (2) are screwed into your junction box. The 1 1/8" screws (3) are screwed into your



Connect the hot wire from main wire to the hot wire from power supply. Connect the neutral wire from the main wire to the neutral wire from power supply. Connect the bare copper ground wire to the green screw on the hanger



Mount the ceiling canopy cover to the hanger by threading it clockwise into the hanging screw.

### STEP 6

Turn your power back on at the breaker box.

MPORTANT SAFETY INSTRUCTIONS
When installing or using the lighting system, basic safety precautions should always be followed including the following:

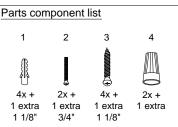
- 1. It is highly recommended this installation should only be performed by a licensed electrician.
- Read all instructions.
- 3. Before turning the power back on, make sure that the light system is clear of all material which could cause a direct short and check all electrical connections to make sure they are right.
- 4. Caution hot surface. Keep away from curtains and other combustible materials.
- 5. Do not touch hot lamp lens.
- 6. Do not touch lamp at any time. Use a soft cloth. Oil from skin may damage lamp.

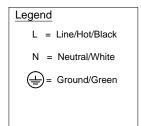
# **Installation** Guide



## **VONN LIGHTING** MODEL: VMCF41500







Vonn Lighting 01-01-2015

Warranty Effective

VONN warrants that our products are delivered in new condition, original packaging, free of defects in manufacturing, materials and workmanship, when purchased from VONN authorized distributors ONLY. This warranty is only extended to the original end-use consumer with the original proof of purchase from any of VONN's authorized distributors. Manufacturer's Limited Lifetime Warranty shall not be extended to any other person, transferee or commercial use.

All VONN LED fixtures, electrical parts and components are covered under VONN Limited Lifetime Warranty on all electrical parts and components.

Please NOTE: Light bulbs are EXEMPT from VONN Limited Lifetime Warranty

What is NOT covered by the warranty?

VONN Limited Lifetime Warranty will not cover defects resulting from improper or unreasonable use or maintenance, referring to fixtures and product finishes that have been mishandled, improperly installed, connected or wrongfully operated, unusually used, connected to improper voltage supply. VONN will not be held accountable for acts of God such as high winds, floods, water damage, fire, excess moisture, power surges, failure to follow written instructions for proper use and care, damaged packaging, unauthorized alteration or modification of original condition or modifications or adaptation to enable it to operate in any country other than the country for which it was designed, or repair by non-licensed professional. Significant product exposure to chemicals, harsh cleaners, salt water or salt air or use of parts not supplied by VONN, will void any and all warranties on products and their exterior finishes.

Once contacted, VONN will...

Gather information, locate the original purchase order record, review every detail provided, evaluate and diagnose the problem and attempt to resolve over the phone. If unsuccessful, using new or refurbished replacements parts, ship any defective parts or the entire replacement unit within reasonable period of time to the customer

What we will not be able to do:

VONN lighting will NOT pay shipping, insurance or transportation charges, import fees, duties and taxes.

Registering VONN product upon receipt is the first recommended step. Once the product is registered, your name as well as the rest of the relevant product information will be securely stored in our database. If you have not had a chance to register your product at the time of purchase, please use your original purchase order number when contacting VONN's customer care. We recommend contacting VONN's customer service directly with any warranty or service related issues at 1-888-604-VONN.

Vonn LLC limited lifetime warranty is in lieu of any other warranty, whether expressed or implied, written or oral. Vonn LLC disclaims any liability for special, incidental or consequential damages and does not cover or include labor cost or damage incurred in installation, repair or replacement, nor does it cover or include damages for personal injury, property damage or economic loss.

State to state laws vary and may not allow the exclusion or limitation of incidental or consequential damages, where some limitations or exclusions may not apply to you. This warranty gives you specific legal rights, and you may also offer rights that vary state to state.

Not L2

1. Vonn highly recommends putting all Vonn brand chandeliers on their own independent dimmer switch. Failure to do so can lead to a faster than desired fail rate.

The VONN brand fixtures are compatible with most silicon based dimmers. This includes, but is not limited to, the
the Lutron Skylark SELV-300P, S-600P, S-600 series. The VONN brand fixtures may also be installed with a regular
non-dimmable switch, This includes, but is not limited to, the DVELV-300P, DVCL-153P, or DV-600P series.